

ES-3636-1206V-XX-UV-280 Datasheet

The 3636 LED light source is a high-performance energy- saving device that can handle high heat and high drive current.

The Purple LED light source with peak wavelength ranging from 275nm to285nm.

This part has a foot print that is compatible to most of the same size LED in the market today.

APPLICATIONS

- Deep UV LED with emission wavelength between 275nm to 285nm
- LED 275nm 285nm
- Compatible with reflow soldering process-
- Low thermal resistance
- Long operation life
- Wide viewing angle at 120°
- Superior ESD protection
- Environmental friendly, RoHS compliance

The information in this document is subject to change without notice

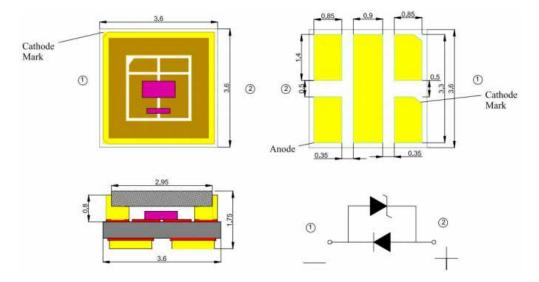
APPLICATIONS

- Personal hygiene
- Portable devices
- Water disinfection
- Surface disinfection
- Air disinfection

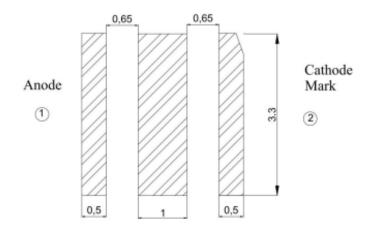


Note:

PACKAGE DIMENSIONS



Recommended Solder Pad Design



Note:

- 1. All dimensions in millimeters.
- 2. Thickness tolerance of product is ±0.05mm.
- 3. Tolerance is ±0.1mm unless otherwise noted.



ABSOLUTE MAXIMUM RATINGS (Ta= 25° C)

Parameter	Symbol	Value	Unit	
Forward current	lf	20	mA	
Peak Forward Current	FP	50	mA	
Reverse Voltage	VR	5	V	
Power Dissipation	Pd	120	mW	
Operating Temperature	Topr	-20~+65	°C	
Storage Temperature	Tstg	+5~+35	°C	
Soldering Temperature	Tsld	Reflow Soldering	Reflow Soldering: 245°C for 10	
		seconds		
LED Junction Temperature	Tj	80	°C	

CHARACTERISTICS (Ta=25°C)

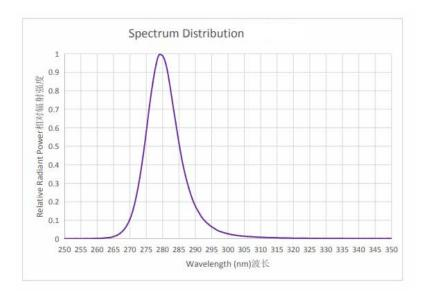
Parameter	Symbol	Condition	Min.	Тур.	Max.	Unit
Reverse Current	IR	VR=10V			10	uA
Forward Voltage	VF	IF=20mA	5.2	5.8	6.8	V
Viewing Angle	20 1/2	IF=20mA		120		deg.
Radiant Flux	Фe	IF=20mA	1.5	2	3	mW
Peak wavelength	λΡ	IF=20mA		280		nm

Note:

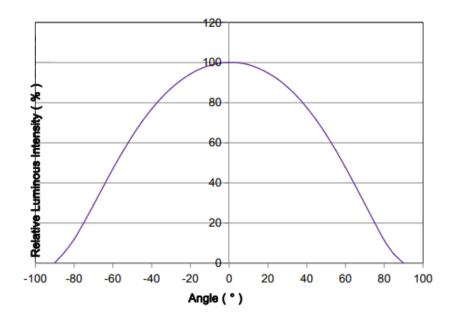
- 1. Radiant Flux is measured with an accuracy of ± 5%.
- 2. peak wavelength is measured with an accuracy of \pm 5%
- 3. All measurements were made under the standardized environment of Everstar



RELATIVE SPECTRAL POWER DISTRIBUTION (Tj=25°C)



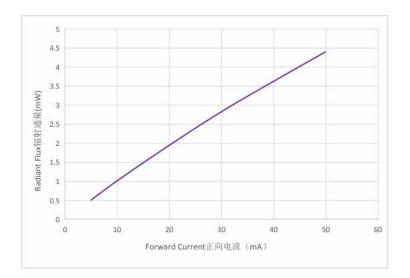
TYPICAL SPATIAL DISTRIBUTION



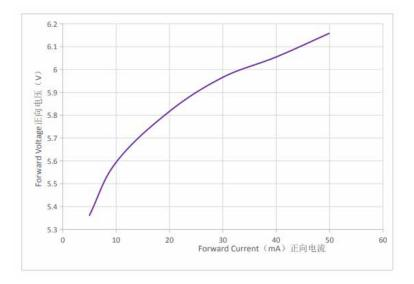


ES-3636-1206V-XX-UV-280

RELATIVE LUMINOUS FLUX VS. CURRENT (Tj=25°C)



ELECTRICAL CHARACTERISTICS (Tj=25°C)





SORTING RANKS

(1) Luminous Intensity (Tj=25°C)

Part No.	Conndition	Rar	nk	Unit
		KB	КС	
ES-3636-1206V-XX-UV-280	20mA	1-2	2-3	mW
		KD		
		3-4		

(2) Forward Voltage (Tj=25°C)

Rank	Condition	Min.	Max.	Unit
CD		5.2	5.6	
CE	20mA	5.6	6.0	V
DA		6.0	6.4	
DB		6.4	6.8	

(3) peak wavelength (Tj= 25° C)

Rank	Condition	Rank	Unit
ES-3636-1206V-XX-UV-280	20mA	QB QC 260-270 270-280 QD	nm

Note:

1.5% tolerance for radiant flux may be caused by measurement inaccuracy.

2. Measurement Uncertainty of the Forward Voltage : ± 0.1V



REFLOW SOLDERING CHARACTERISTICS

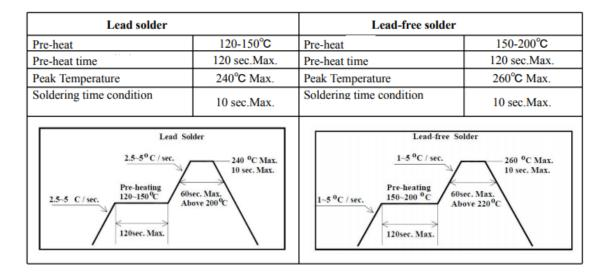
For Reflow Process

Preheating: $140^{\circ}C \sim 160^{\circ}C \pm 5^{\circ}C$, within 2 minutes. 2

Operation heating: 245° C(Max.) within 10 seconds.(Max)

245°C within 10 seconds.

Gradual Cooling (Avoid quenching).



Note:

The encapsulated material of the LEDs is silicone . Therefore the LEDs have a soft surface on the top of package. The pressure to the top surface will be influence to the reliability of the LEDs. Precautions should be taken to avoid the strong pressure on the encapsulated part. So when using the picking up nozzle, the pressure on the silicone resin should be proper



RELIABILITY TEST ITEMS

Test Items	Test Duration	Number of Damaged
Steady State Operating Life of High Temperature (HTOL) Ts=85°C,IF=Max	1000hrs	0/20
Steady State Operating Life of Low Temperature (LTOL) Ta=-40°C,IF=Max	1000hrs	0/20
Pulse Wet Operating Life of High Temperature (PWHTOL) 60°C/90%RH, IF30mins ON/30min OFF	500hrs	0/20
High Temperature Storage (HTS) $^\circ\!\!\!\mathrm{C}$ 80 $^\circ\!\!\!\mathrm{C}$	1000hrs	0/20
Low Temperature Storage (LTS) -40℃	1000hrs	0/20
Thermal Shock (TS) -45℃~125℃ 30min dwell 20sec transfer	100cycles	0/20
Solder Resistance (SR) 265°C, 3X MSL	5sec	0/20
Solder Ability (SA) 245°C5sec, 95% coverage	5sec	0/11
Mechanical Shock (MS) 1500G 0.5msec pulse shock	Each6 axis	0/6
Random Vibration (RV) 6G RMS, 10-2000Hz, 10min	Per axis	0/6
Variable Vibration Frequency (VVF) 10-2000-10Hz, log or linear sweep rate, 20G for 1 min, 1.5mm each apply 3x per axis over	6hrs	0/6
Salt Spread (SS) 35°C, 30g/m2/day	48hrs	0/11

ltem	Symbol	Test Condition	Criteria for Judgment Min. Max.	
Forward Voltage	VF	IF=Typical Current		U.S.L x1.1
Radiant Flux	mW	IF=Typical Current	L.S.L x0.5	
peak wavelength	nm	IF=Typical Current		U.S.L x1.1



PRECAUTION FOR USE

(1) This device should not be used in any type of fluid such as water, oil, organic solvent, etc.

When washing is required, IPA should be used.

(2) When the LEDs are illuminating, operating current should be decided after considering

the ambient maximum temperature.

(3) LEDs must be stored to maintain a clean atmosphere. If the LEDs are stored for 3months or more after being shipped from Everstar, a sealed container with a nitrogen atmosphere should be used for storage.

(4) The LEDs must be used within seven days after opening the moisture proof packing.

Repack unused Products with anti-moisture packing, fold to close any opening and then store in a dry place.

(5) The appearance and specifications of the product may be modified for improvement without notice.

(6) This LED is sensitive to the static electricity and surge. It is recommended to use a wrist Band or anti-electrostatic glove when handling the LEDs.

(7) On manual soldering, a solder tip must be needed as grounded for usage. If over voltage which exceeds the absolute maximum rating is applied to LEDs, it will cause damage LEDs and result in destruction. Damaged LEDs will show some unusual characteristics such as leak current remarkably increase ,turn-on voltage becomes lower and the LEDs get unlighted at low current.

(8) Warm prompt "The UV damage eyes, Do not stare at the light source, And don't shine a light into someone's eyes

